





THE LUSHEST LOCATION

Perfectly positioned in Dubailand, Athlon is only 25 minutes from Dubai International Airport and 30 minutes from Jumeirah Beach. Set within one of the largest green spaces in Dubai, the community is surrounded by nature.

Dubai Mall, Downtown & Burj Khalifa 30 mins

DXB Airport 30 min

Dubai - Al Ain Road

Nad Al Sheba

Dubai Hills

Mall of the Emirates

Al Barari

Al Barsha

Global Village

Dubai Marina

The Palm

Dubai Sports City

Jebel Ali Freezone

Expo City Dubai





























À LA CARTE SERVICES

HEALTH, WELLNESS & FITNESS

FITNESS & WELLNESS CLASSES (ADULTS & KIDS)

NUTRITIONIST CONSULTANTS

ORGANIC FOOD & PRODUCT DELIVERY

WELLNESS WEBINARS & TALKS

CPR & FIRST AID TRAINING

PRE MOVE IN/HANDOVER

PRE-QUALIFIED FITOUT CONTRACTORS

LANDSCAPING, GARDENING, AND POOL DESIGN & BUILD SERVICES

HANDOVER MOVE-IN ADD-ON SERVICE: RETAIL OFFERING FOR FURNITURE, ELECTRONICS, WHITE GOODS & CURTAINS

HUNA (LUNCH/DINNER VOUCHER)

LANDSCAPING OPTIONS

HOME AUTOMATION

MOVERS & PACKERS

EVERYDAY LIVING

HOUSEKEEPING

PET CARE SERVICES

CAR REPAIR SERVICES

DELIVERY SERVICES FROM COMMUNITY RETAILERS

SOCIAL & LIFESTYLE ENHANCEMENTS

DISCOUNTS FROM LOCAL RETAILERS

FAMILY & EDUCATIONAL CARE

TUTORING PROGRAMMES

WORKSHOPS (ADULTS & KIDS)

SENIOR CARE & COMPANIONSHIP PROGRAMMES

RESPONSIBLE & SUSTAINABLE LIVING

PROPERTY LEASING (SHORT & LONG TERM)

SUSTAINABILITYFEATURES

HUMAN-CENTRIC COMMUNITY DESIGN

ENERGY AND WATER EFFICIENCY

OPTIMISED HVAC SYSTEM

NATURAL LIGHTING

GENEROUS GREEN SPACES

NATIVE LANDSCAPING

EASY ACCESS TO SERVICES

PUBLIC TRANSPORT

SHADED WALKWAYS & BIKEWAYS

EV CHARGING FACILITIES

ENHANCED AIR QUALITY

PHOTOVOLTAIC SYSTEMS

WATER CONSERVATION SYSTEMS

SMART WASTE SYSTEMS

LOCAL MATERIALS


SUSTAINABLE CONSTRUCTION

LEED PLATINUM PRE-CERTIFIED

FITWELL CERTIFIED









































































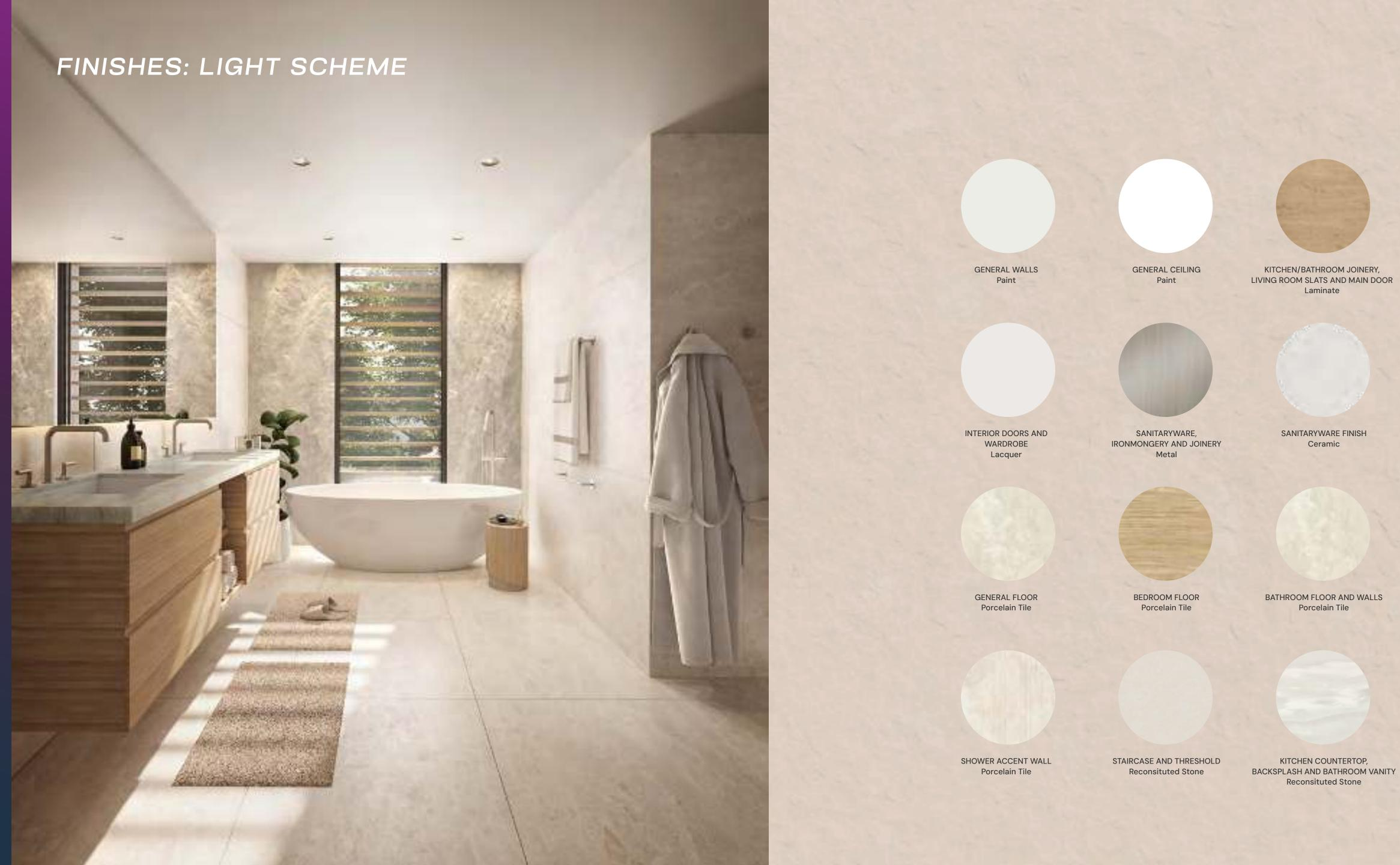
















GENERAL WALLS
Paint



GENERAL CEILING
Paint



KITCHEN/BATHROOM JOINERY, LIVING ROOM SLATS AND MAIN DOOR Laminate



INTERIOR DOORS AND
WARDROBE
Lacquer




SANITARYWARE,
IRONMONGERY AND JOINERY
Metal



SANITARYWARE FINISH Ceramic



GENERAL FLOOR
Porcelain Tile



BEDROOM FLOOR
Porcelain Tile



BATHROOM FLOOR AND WALLS
Porcelain Tile



SHOWER ACCENT WALL
Porcelain Tile



STAIRCASE AND THRESHOLD
Reconsituted Stone



KITCHEN COUNTERTOP,
BACKSPLASH AND BATHROOM VANITY
Reconsituted Stone