

The more you live, the more you imagine...


Where endless views of blue will take you. Where casual walks down the shore will lead. What embracing a true seaside lifestyle will bring.

So smile, breathe it all in, and enjoy.

Because there's so much more to life when you...

LIVE ON THE HORIZON

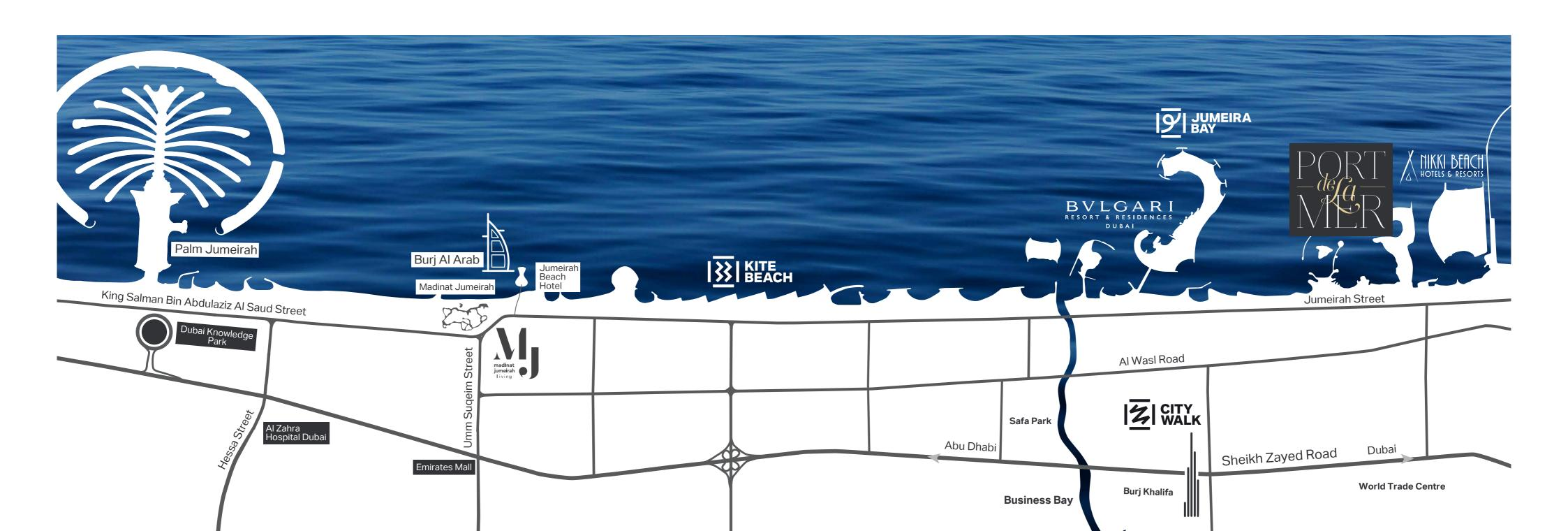
Settling down in Port de La Mer will change more than just where you live. It will change how you live. The glimmering sea, pristine beach, a buzzing marina within a picturesque community are more than enough to inspire you to get up every morning and ask yourself—what lies on the horizon today?





MERAAS

Our sophisticated design aims to connect diverse personalities who have a vast variety of preferences, at some of Dubai's most sought-after addresses. From luxurious waterfront properties to contemporary family-friendly communities, our residences at iconic locations such as City Walk, Bluewaters, Jumeira Bay, Pearl Jumeirah, and La Mer stimulate a creative and cutting-edge culture. Meraas' continuing investment in innovation is ensuring a better, more prosperous future for generations to come.



LA MER

Set within the prestigious Jumeirah 1 district, La Mer is an inspirational beachfront destination. With fresh contemporary design, it boasts premium dining, shopping, entertainment, leisure and hospitality experiences along 2.5 kilometres of pristine beaches.

The residential communities here benefit from excellent connectivity to the city's most popular attractions, and easy accessibility to Dubai's international airports.



CONNECTIVITY

Port de La Mer is easily accessible from all major road links. Located within La Mer and only minutes away from City Walk, this seaside destination has everything one could desire within close vicinity. Dubai International Airport is only a short drive away, and for those who enjoy the glitz and glamour of the city, shopping, leisure and dining experiences are also at your doorstep.



5 minutes to La Mer



5 minutes

to Dubai International Airport



10 minutes to Downtown Dubai



45 minutes

to Al Maktoum International Airport



10 minutes to City Walk



PORT DE LA MER

Inspired by the charm of the Mediterranean, Port de La Mer offers panoramic views of the open water and Dubai skyline. The residences blend vintage architecture and contemporary interior design while being surrounded by coastal waters, offering a vibrant yet laid-back seaside life.



AMENITIES

Port de La Mer boasts premium amenities in stunning settings. Its bridges connect the different spaces together, from bustling piazzas to its inviting open spaces, all of which surround its central podium. Restaurants, hotels and retail outlets along the waterfront further infuse energy and vitality into life at Port de La Mer. Visitors and residents here can indulge in:



190+ Berth Marina and Yacht Club



5-Star Hospitality Experiences



Magnificent Swimming Pools



Seaside and Marina Promenades



Private Landscaped Terraces



Cafés and Restaurants



Beach Access



Private Facilities and Amenities






LE CIEL

Le Ciel will be the final addition to the picturesque island retreat of Port de La Mer.

Located on the edge of the island, Le Ciel will offer the best views of the open sea and Dubai skyline compared to any other location in the destination. Choose from an exclusive selection of 1, 2, 3 and 4-bedroom apartments.




CHARMING WALKWAYS
CONNECTING
THE COMMUNITY




PREMIUM AMENITIES
IN STUNNING SETTINGS
BY THE SEA





MEDITERRANEAN-INSPIRED ARCHITECTURE

A ONE-OF-A-KIND ISLAND RETREAT WITHIN THE CITY






WATERFRONT DINING EXPERIENCES AT YOUR DOORSTEP



MAJESTIC FINISHES WITH ATTENTION TO DETAIL



ACTIVE LIFESTYLE IN A SPECTACULAR SEASIDE SETTING

MASTER PLAN

LEGEND

- C LA CÔTE
- R LA RIVE
- LE PONT
- V LA VOILE
- S LA SIRÈNE
- **C** LE CIEL
- H HOTELS
- ▲ LA MER & PDLM ENTRIES
- **1** BEACH
- 2 MARINA
- 3 SUR LA MER
- 4 LAGUNA WATER PARK

- 5 LA MER BEACH
- 6 RESTAURANTS & RETAIL
- 7 DUBAI MARINE RESORT
- 8 PALM STRIP MALL
- 9 JUMEIRAH MOSQUE
- **10** JUMEIRAH CENTRE
- 11 THE VILLAGE MALL
- **12** JUMEIRAH PLAZA
- 13 CENTURY PLAZA
- **14** JUMEIRAH BEACH CENTER
- **15** BEACH ACCESS





1 BEDROOM BUILDING 1 APARTMENT TYPE 1 LEVEL 1,2,3,4







UNIT NO.			SUITE AREA		BALCONY AREA		TOTAL AREA	
			SQM	SQFT	SQM	SQFT	SQM	SQFT
103	203	303	00.05	740 47	6.00	75.04	75.04	047.44
	403		68.95	742.17	6.99	75.24	75.94	817.41

LEVEL 2

1 BEDROOM BUILDING 1 APARTMENT TYPE 2 LEVEL 2,3,4,5,6

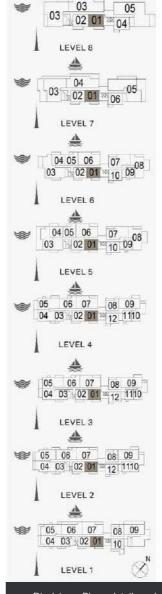




3	UNIT NO.			JITE REA	BALCONY AREA		TOTAL AREA	
			SQM	SQFT	SQM	SQFT	SQM	SQFT
211	311	411	68.84	740.99	4.27	45.96	73.11	786.95
509	609		00.04	140.99	4.21	40.90	13.11	/ 00.83

Disclaimer: Plans, details and unit orientation included are indicative only and are subject to change by the developer/seller at its sole discretion without notice and/or liability. All images, including features, finishes, furnishings, view and scale are illustrative only. Final areas, orientation, dimensions, layout and materials may differ from those stated.

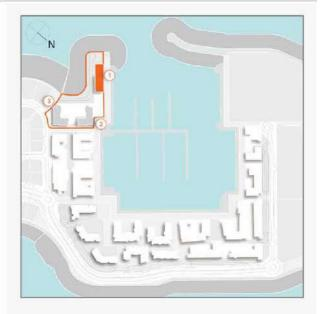
PORT DE LA MER Le Ciel





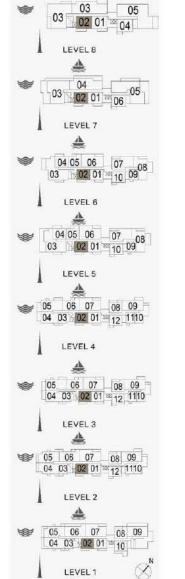


APARTMENT TYPE 1 LEVEL 1,2,3,4,5,6,7,8

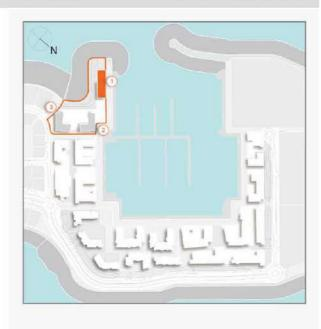


-	UNIT NO.			JITE REA		BALCONY AREA		TAL REA
			SQM	SQFT	SQM	SQFT	SQM	SQFT
101	201	301						
401	501	601	104.37	37 1123.43	13.97	150.37	118.34	1273.80
	701							
	801		104.35	1123.21	13.97	150.37	118.32	1273,59

2 BEDROOM BUILDING 1 APARTMENT TYPE 2 LEVEL 1,2,3,4,5,6,7,8








UNIT NO.			JITE REA	BALCONY AREA		TOTAL		
			SQM	SQFT	SQM	SQFT	SQM	SQFT
102	202	302						
402	502	602	104.05	05 1119.98	13.97	150.37	118.02	1270.36
	702							
	802		104.00	1119,45	13.97	150.37	117.97	1269.82

Disclaimer: Plans, details and unit orientation included are indicative only and are subject to change by the developer/seller at its sole discretion without notice and/or liability. All images, including features, finishes, furnishings, view and scale are illustrative only. Final areas, orientation, dimensions, layout and materials may differ from those stated.

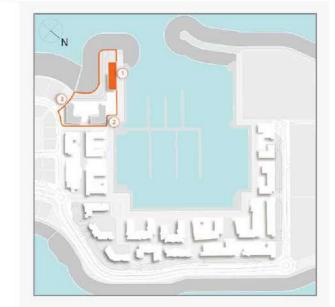
PORT DE LA MER Le Ciel

05 06 07 08 09 04 03 502 01 10 10

LEVEL 1







APARTMENT TYPE 3

LEVEL 1,2,3,4

- 1	JNIT NO).		JITE REA	BALCONY AREA		TOTAL AREA	
			SQM	SQFT	SQM	SQFT	SQM	SQFT
108	208	308	112.00	4044.04	45.00	474.47	400.70	1200.00
	408		112.86	1214.81	15.93	171.47	128.79	1386.28

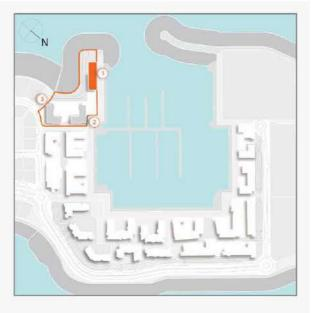
2 BEDROOM BUILDING 1 -

UNIT NO

212 312







				TOTAL AREA		
SQM	SQFT	SQM	SQFT	SQM	SQFT	
104.45	1124.29	7.33	78.90	111.78	1203,19	
		104.45 1124.29				

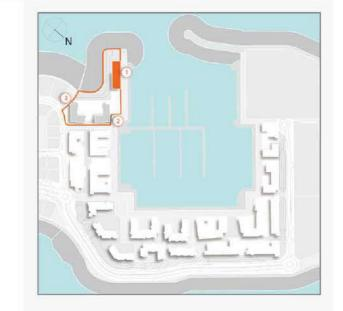
Disclaimer: Plans, details and unit orientation included are indicative only and are subject to change by the developer/seller at its sole discretion without notice and/or liability. All images, including features, finishes, furnishings, view and scale are illustrative only. Final areas, orientation, dimensions, layout and materials may differ from those stated.

PORT DE LA MER Le Ciel

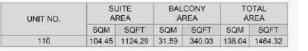
2 BEDROOM BUILDING 1

APARTMENT TYPE 4A LEVEL 1









LEVEL 4

LEVEL 3

05 06 07 08 09 04 03 02 01 2 1110

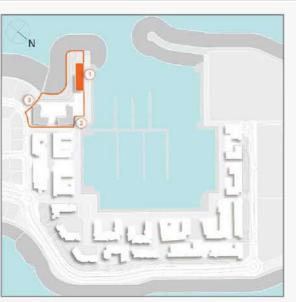
LEVEL 2

05 06 07 08 09 04 03 02 01 12 1110

2 BEDROOM **BUILDING 1**

APARTMENT TYPE 5 LEVEL 2,3,4





170	JITE REA		CONY	1000	TAL REA
SQM	SQFT	SQM	SQFT	SQM	SQFT
124.63	1341.51	9.36	100.75	133.99	1442.26

210 310 410 124.63 1341.

Disclaimer: Plans, details and unit orientation included are indicative only and are subject to change by the developer/seller at its sole discretion without notice and/or liability. All images, including features, finishes, furnishings, view and scale are illustrative only. Final areas, orientation, dimensions, layout and materials may differ from those stated.

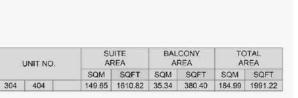
PORT DE LA MER Le Ciel

LEVEL 4

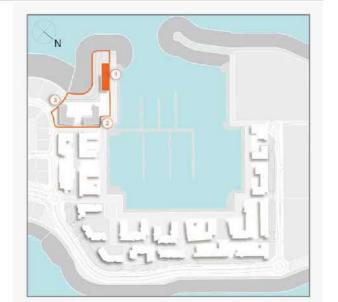
2 BEDROOM **BUILDING 1**


APARTMENT TYPE 6 LEVEL 3,4





2 BEDROOM BUILDING 1 APARTMENT TYPE 7
- LEVEL 5,6







BEDROOM 2 3.8m X 3.2m

BALCONY 8.0m x 1.7m

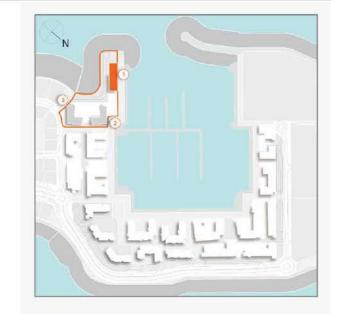
à	UNIT NO.		JITE REA		BALCONY AREA		TOTAL	
		SQM	SQFT	SQM	SQFT	SQM	SQFT	
504	604	104.32	1122.89	15.59	167.81	119.91	1290.70	

Disclaimer: Plans, details and unit orientation included are indicative only and are subject to change by the developer/seller at its sole discretion without notice and/or liability. All images, including features, finishes, furnishings, view and scale are illustrative only. Final areas, orientation, dimensions, layout and materials may differ from those stated.

PORT DE LA MER Le Ciel

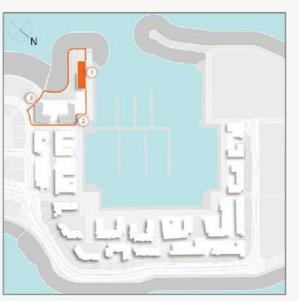
2 BEDROOM BUILDING 1 APARTMENT TYPE 8
LEVEL 5,6





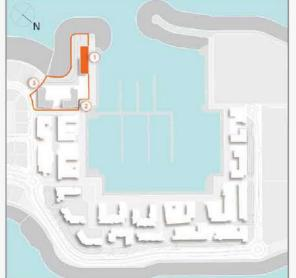
ı	UNIT NO.	St	JITE REA		CONY REA	TO	TAL REA
		SQM	SQFT	SQM	SQFT	SQM	SQFT
505	605	113.37	1220.30	7.65	82.34	121.02	1302.6





UNIT NO.	720	REA		CONY	79753	TAL REA
	SQM	SQFT	SQM	SQFT	SQM	SQFT
204	179.84	1935,78	27.58	296.87	207.42	2232.6



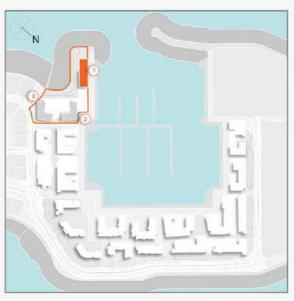




UNIT NO.	72.0	REA	BALCONY AREA		TOTAL AREA	
	SQM	SQFT	SQM	SQFT	SQM	SQFT
104	179.84	1935.78	39.34	423.45	219.18	2359.23

Disclaimer: Plans, details and unit orientation included are indicative only and are subject to change by the developer/seller at its sole discretion without notice and/or liability. All images, including features, finishes, furnishings, view and scale are illustrative only. Final areas, orientation, dimensions, layout and materials may differ from those stated.





UNIT NO.	720	REA		CONY	/2/57	TAL REA
	SQM	SQFT	SQM	SQFT	SQM	SQFT
205	180.74	1945.47	28.38	305.48	209.12	2250.9

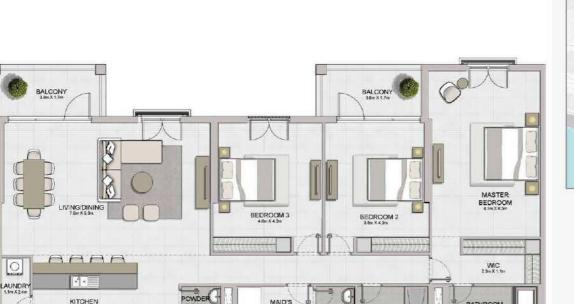


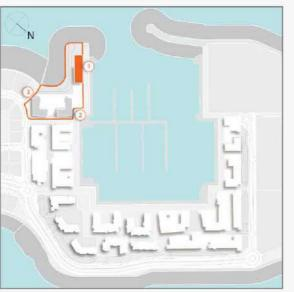




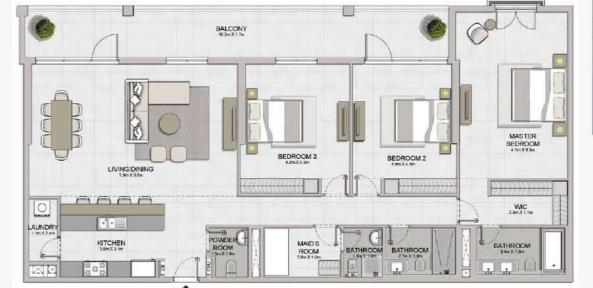
UNIT NO.	72.0	REA		CONY REA	TOTAL AREA		
	SQM	SQFT	SQM	SQFT	SQM	SQFT	
105	180.74	1945.47	40.05	431.09	220.79	2376.56	

Disclaimer: Plans, details and unit orientation included are indicative only and are subject to change by the developer/seller at its sole discretion without notice and/or liability. All images, including features, finishes, furnishings, view and scale are illustrative only. Final areas, orientation, dimensions, layout and materials may differ from those stated.





UNIT NO.	720	REA		CONY		TAL REA
	SQM	SQFT	SQM	SQFT	SQM	SQFT
206	181.59	1954.62	15.45	166.30	197.04	2120.9



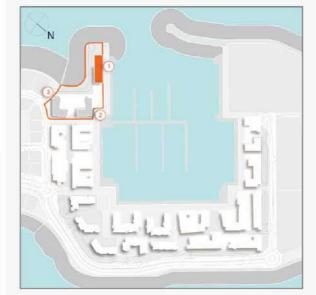




UNIT NO.	72.0	REA	BALCONY AREA		TOTAL AREA		
	SQM	SQFT	SQM	SQFT	SQM	SQFT	
106	181.59	1954.62	31.71	341.32	213.30	2295.94	

Disclaimer: Plans, details and unit orientation included are indicative only and are subject to change by the developer/seller at its sole discretion without notice and/or liability. All images, including features, finishes, furnishings, view and scale are illustrative only. Final areas, orientation, dimensions, layout and materials may differ from those stated.

3 BEDROOM BUILDING 1 APARTMENT TYPE 4 LEVEL 1,2,3,4,5,6



*	04 05 06 07 03 02 01 10 09	08
*	04 05 06 07 09 03 02 01 10 09 0	8
	D5 06 07 08 09 04 03 02 01 12 1110	200
*	05 06 07 08 09 04 03 02 01 12 11	
	05 06 07 08 09 04 03 02 01 12 1110	
*	05 06 07 08 08 04 03 02 01 3 10	N
À	LEVEL 1	8

			9	BALCONY Rinklin
	BEDROOM 2	BEDROOM 3 a. Smiles dam		Living/Dining Bass A Sa
MASTER BEDROOM 3 an x 6 an	BATHROOM 1803 C 2 700	BATHROOM 270 X 300		
VMC 2.2m X 1.1m		1 30 13811		
BATHROOM DATE AND A STATE AND	STORE BATHROOM	MAIDS ROOM 2 av X 1 fm	POWDER ROOM	KITCHEN 3.5m X 3.1m

i	JNIT NO)	100	SUITE AREA		BALCONY AREA		TAL REA
			SQM	SQFT	SQM	SQFT	SQM	SQFT
	107		199.72	2149.77	15.93	171.47	215.65	2321.24
207	307	407	400.04	2450.74	15.93	171.47	215.74	2322 21
506	606	-	199.81	2150,74	15.93	1/1.4/	215.74	2322.21

Disclaimer: Plans, details and unit orientation included are indicative only and are subject to change by the developer/seller at its sole discretion without notice and/or liability. All images, including features, finishes, furnishings, view and scale are illustrative only. Final areas, orientation, dimensions, layout and materials may differ from those stated.

PORT DE LA MER Le Ciel

LEVEL 4

04 03 02 01

LEVEL 3

LEVEL 2

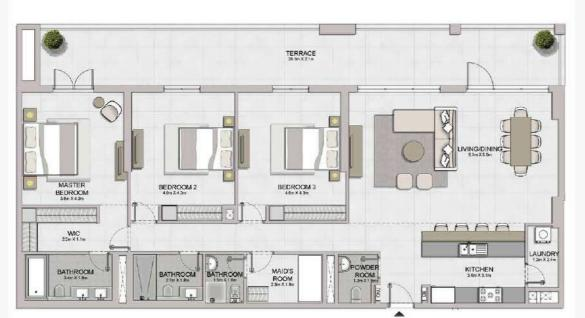
3 BEDROOM BUILDING 1 APARTMENT TYPE 5
LEVEL 2,3,4

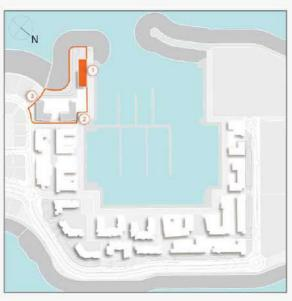




08 09 12 1110												
						UNIT NO).		IITE REA	BAL	CONY REA	
18 09								SQM	SQFT	SQM	SQFT	S
08 09 11110					209	309	409	173.39	1866,35		202.68	193
N												

3 BEDROOM BUILDING 1 APARTMENT TYPE 5A - LEVEL 1





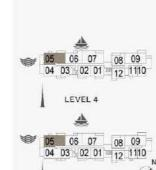
UNIT NO.	- 720	REA		CONY REA	/2/57	TAL REA
	SQM	SQFT	SQM	SQFT	SQM	SQFT
109	173,38	1866.25	47.02	506.12	220.40	2372.37

Disclaimer: Plans, details and unit orientation included are indicative only and are subject to change by the developer/seller at its sole discretion without notice and/or liability. All images, including features, finishes, furnishings, view and scale are illustrative only. Final areas, orientation, dimensions, layout and materials may differ from those stated.

PORT DE LA MER Le Ciel

3 BEDROOM BUILDING 1 APARTMENT TYPE 6 LEVEL 3,4





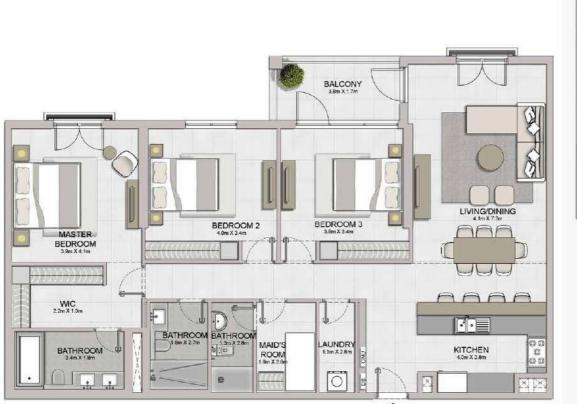
TERRACE SSm X74m

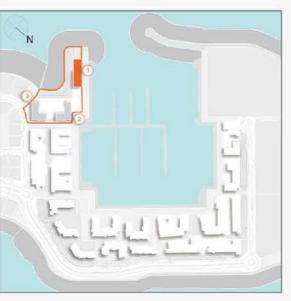
SOM SOFT SOM SOFT SOM SOFT	UNIT NO.		SUITE AREA		BALCONY AREA		TOTAL AREA		
			SQM	SQFT	SQM	SQFT	SQM	SQFT	

05 06 07 08 09 04 03 02 01 12 1110

LEVEL 4

3 BEDROOM BUILDING 1 APARTMENT TYPE 7
- LEVEL 3,4





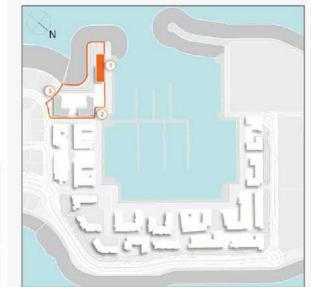
- 1	JNIT NO.	27.0	REA		CONY REA	(2.57	TAL REA
		SQM	SQFT	SQM	SQFT	SQM	SQFT
06	406	148.31	1596.40	7.65	82.34	155.96	1678.74

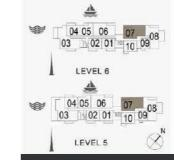
Disclaimer: Plans, details and unit orientation included are indicative only and are subject to change by the developer/seller at its sole discretion without notice and/or liability. All images, including features, finishes, furnishings, view and scale are illustrative only. Final areas, orientation, dimensions, layout and materials may differ from those stated.

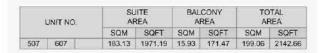
PORT DE LA MER Le Ciel

3 BEDROOM BUILDING 1 APARTMENT TYPE 8 LEVEL 5,6







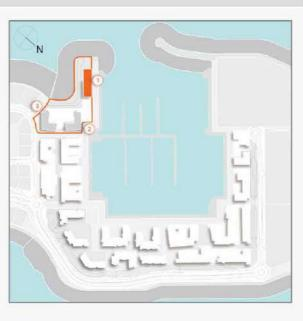


LEVEL 5

3 BEDROOM BUILDING 1

APARTMENT TYPE 9 LEVEL 5,6





	UNIT NO.	7.0	REA		CONY REA		TAL REA
		SQM	SQFT	SQM	SQFT	SQM	SQFT
508	608	174.25	1875,61	61.91	666.39	236.16	2542.01

Disclaimer: Plans, details and unit orientation included are indicative only and are subject to change by the developer/seller at its sole discretion without notice and/or liability. All images, including features, finishes, furnishings, view and scale are illustrative only. Final areas, orientation, dimensions, layout and materials may differ from those stated.

PORT DE LA MER Le Ciel

TERRACE

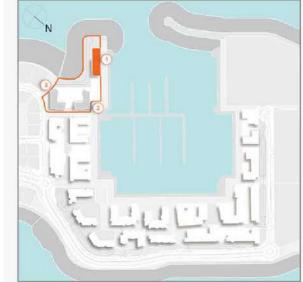
TERRACE

4 BEDROOM **BUILDING 1**

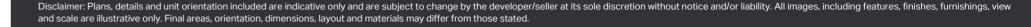
APARTMENT TYPE 1 LEVEL 5

AREA



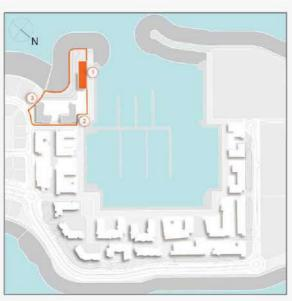






4 BEDROOM BUILDING 1 APARTMENT TYPE 2
- LEVEL 6





UNIT NO.	773	REA		CONY		TAL REA
	SQM	SQFT	SQM	SQFT	SQM	SQFT
603	247.01	2658.79	48.72	524.42	295.73	3183.2

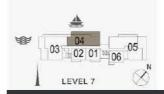
Disclaimer: Plans, details and unit orientation included are indicative only and are subject to change by the developer/seller at its sole discretion without notice and/or liability. All images, including features, finishes, furnishings, view and scale are illustrative only. Final areas, orientation, dimensions, layout and materials may differ from those stated.

PORT DE LA MER Le Ciel

4 BEDROOM BUILDING 1 APARTMENT TYPE 3
LEVEL 7

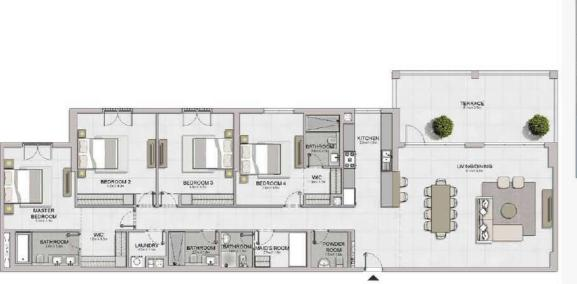


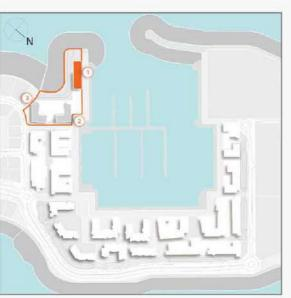




UNIT NO.	72.0	REA		CONY REA	TOTAL AREA		
	SQM	SQFT	SQM	SQFT	SQM	SQFT	
704	221,89	2388.40	71.01	764.35	292.90	3152.75	

4 BEDROOM BUILDING 1 APARTMENT TYPE 4
- LEVEL 8





UNIT NO.	27.0	REA	BALCONY AREA		TOTAL AREA	
	SQM	SQFT	SQM	SQFT	SQM	SQFT
803	221.89	2388.40	31.10	334.76	252.99	2723.16

Disclaimer: Plans, details and unit orientation included are indicative only and are subject to change by the developer/seller at its sole discretion without notice and/or liability. All images, including features, finishes, furnishings, view and scale are illustrative only. Final areas, orientation, dimensions, layout and materials may differ from those stated.

PORT DE LA MER Le Ciel

5 BEDROOM BUILDING 1 APARTMENT TYPE 1-LL
- LEVEL 7





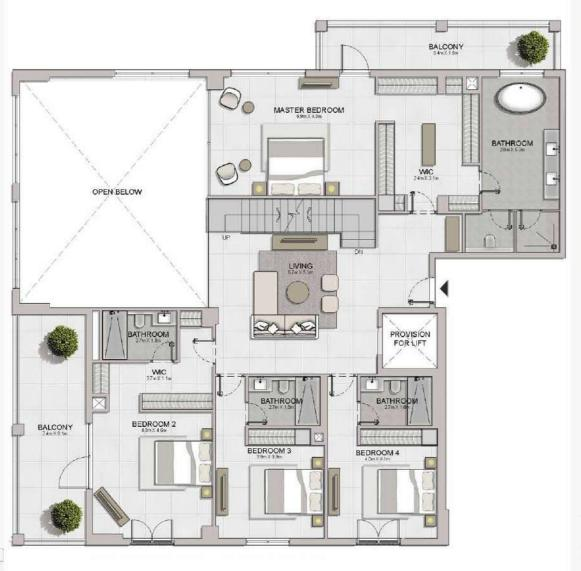


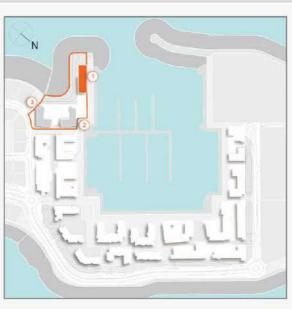


LEVEL 8

5 BEDROOM **BUILDING 1**

APARTMENT TYPE 1-UL LEVEL 8





	72.0	REA		CONY	(2)57	TAL REA
	SQM	SQFT	SQM	SQFT	SQM	SQFT
Ī	532.38	5730.49	232.62	2503.90	765.00	8234.39

Disclaimer: Plans, details and unit orientation included are indicative only and are subject to change by the developer/seller at its sole discretion without notice and/or liability. All images, including features, finishes, furnishings, view and scale are illustrative only. Final areas, orientation, dimensions, layout and materials may differ from those stated.

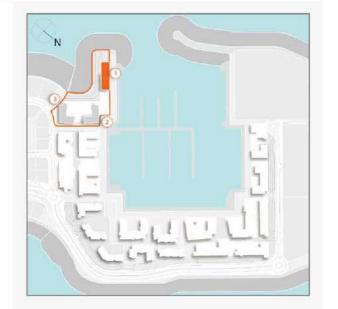
PORT DE LA MER Le Ciel

ROOF LEVEL

5 BEDROOM BUILDING 1

APARTMENT TYPE 1-RF LEVEL RF

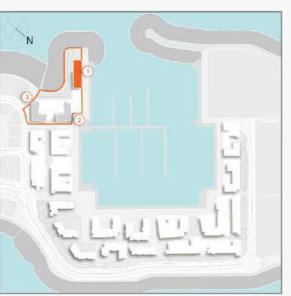






5 BEDROOM BUILDING 1 APARTMENT TYPE 2-LL
- LEVEL 7





UNIT	UNIT NO.	7.0	REA	BALCONY AREA		TOTAL AREA	
		SQM	SQFT	SQM	SQFT	SQM	SQFT
70	05	654.72	7047.35	397.25	4275.96	1051.97	11323.31

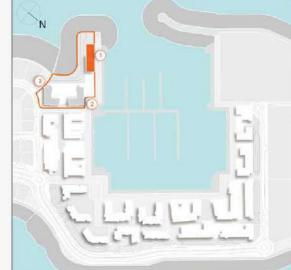
Disclaimer: Plans, details and unit orientation included are indicative only and are subject to change by the developer/seller at its sole discretion without notice and/or liability. All images, including features, finishes, furnishings, view and scale are illustrative only. Final areas, orientation, dimensions, layout and materials may differ from those stated.

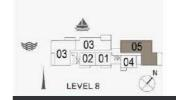
PROVISION FOR LIFT

PORT DE LA MER Le Ciel

5 BEDROOM BUILDING 1 APARTMENT TYPE 2-UL
- LEVEL 8



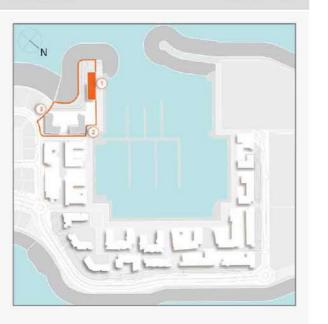




UNIT NO.	7.5	REA	F29470	CONY REA	TOTAL AREA		
	SQM	SQFT	SQM	SQFT	SQM	SQFT	
705	654.72	7047.35	397.25	4275.96	1051.97	11323.31	

5 BEDROOM BUILDING 1 APARTMENT TYPE 2-RF
- LEVEL RF

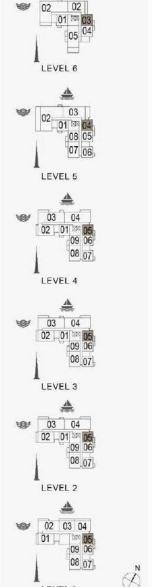




UNIT NO.	7.0	REA	BALCONY AREA		TOTAL AREA	
	SQM	SQFT	SQM	SQFT	SQM	SQFT
705	654.72	7047.35	397.25	4275.96	1051.97	11323.3



1 BEDROOM APARTMENT TYPE 1
BUILDING 2 - LEVEL 1, 2, 3, 4, 5, 6



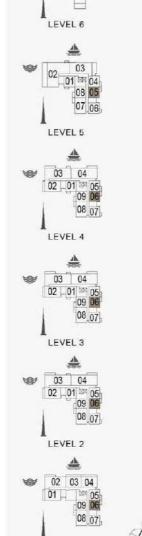




UNIT NO.		1000	JITE REA	77555	CONY		TAL REA	
			SQM	SQFT	SQM	SQFT	SQM	SQFT
105	205	305	69.03	743.03	5.41	50.00	74.44	001.07
405		09.03	143.03	0,41	58.23	14.44	801.27	
504		69.20	744.86	5.41	58.23	74.61	803.10	
	603		69.15	744.32	5.41	58.23	74.56	802.56

Disclaimer: Plans, details and unit orientation included are indicative only and are subject to change by the developer/seller at its sole discretion without notice and/or liability. All images, including features, finishes, furnishings, view and scale are illustrative only. Final areas, orientation, dimensions, layout and materials may differ from those stated.

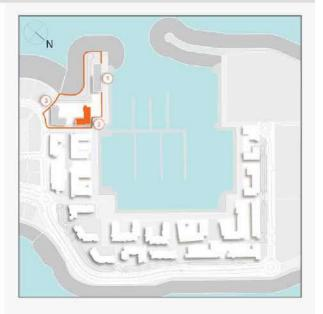
PORT DE LA MER Le Ciel



LEVEL 1

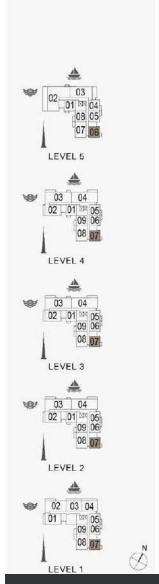






UNIT NO.		77.00	SUITE AREA		BALCONY		TOTAL AREA	
		SQM	SQFT	SQM	SQFT	SQM	SQFT	
106		69.04	743.14	5,41	58.23	74.45	801.37	
	206	69.05	743.25	5.41	58.23	74.46	801.48	
306	406	69.03	743.03	5.41	58.23	74.44	801.27	
505	604	69.02	742.93	5.41	58.23	74.43	801.16	

1 BEDROOM APARTMENT TYPE 3
BUILDING 2 - LEVEL 1, 2, 3, 4, 5







1	UNIT NO.		20	SUITE AREA		BALCONY AREA		TOTAL AREA	
			SQM	SQFT	SQM	SQFT	SQM	SQFT	
107	207	307	68.84	740 99	4 27	45.96	73.11	786.95	
407	506		00.04	140.99	4.21	40.90	73.11	700,90	

Disclaimer: Plans, details and unit orientation included are indicative only and are subject to change by the developer/seller at its sole discretion without notice and/or liability. All images, including features, finishes, furnishings, view and scale are illustrative only. Final areas, orientation, dimensions, layout and materials may differ from those stated.

PORT DE LA MER Le Ciel

08_07

08_07

LEVEL 3

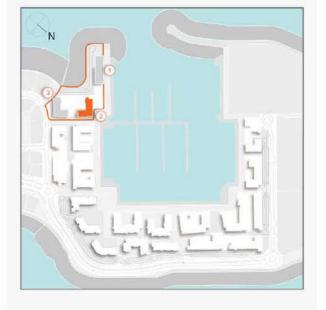
LEVEL 2

LEVEL 1





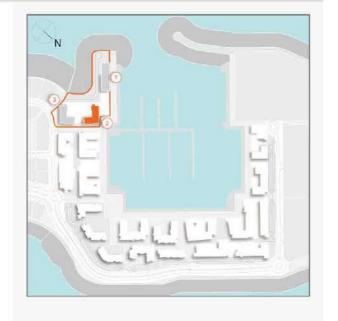




1	JNIT NO),	- 550	JITE REA		CONY REA	1000	TAL REA
			SQM	SQFT	SQM	SQFT	SQM	SQFT
109	209	309	68.90	741.63	6.99	75 24	75.89	816.87
409	508		06.90	141.03	10.89	15.24	70.59	010.07

1 BEDROOM APARTMENT TYPE 5 **BUILDING 2** - LEVEL 2, 3, 4, 5, 6





UNIT NO.		SUITE AREA		BALCONY AREA		TOTAL AREA		
			SQM	SQFT	SQM	SQFT	SQM	SQFT
201		69.00	742.71	4.27	45.96	73.27	788.67	
301	401	501	00.00	710.00	1.07	45.00	70.00	700 50
601		68.99	742.60	4.27	45.96	73.26	788.56	

Disclaimer: Plans, details and unit orientation included are indicative only and are subject to change by the developer/seller at its sole discretion without notice and/or liability. All images, including features, finishes, furnishings, view and scale are illustrative only. Final areas, orientation, dimensions, layout and materials may differ from those stated.

PORT DE LA MER Le Ciel

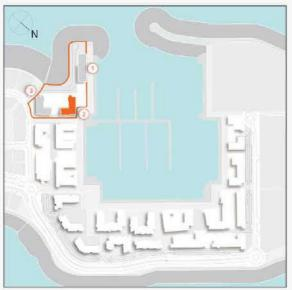
LEVEL 2

LEVEL 1





- LEVEL 1, 2, 3, 4



UNIT NO.		SUITE AREA		BALCONY AREA		TOTAL AREA	
		SQM	SQFT	SQM	SQFT	SQM	SQFT
101	202	105.87	1139.58	13.97	150.37	119.84	1289.95
302	402	105.88	1139.68	13.97	150.37	119.85	1290.05

2 BEDROOM APARTMENT TYPE 2
BUILDING 2 - LEVEL 1



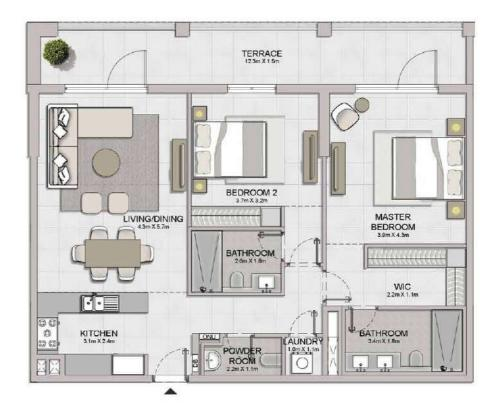
3	TERRACE 8 0m x 1.5m		F	
LIVING/DIN 7.9m x 5.3m	ING			
K			BEDROOM 2 38mx32m	MASTER BEDROOM
			BATHROOM. 26m X 18m	WC 2.2m X 1.0m
	KITCHEN 38m X28m		POWDER LAUNDRY, ROOM 2 Laundry 2 Lau	BATHROOM 3AmX18m
BATHROOM X		•		

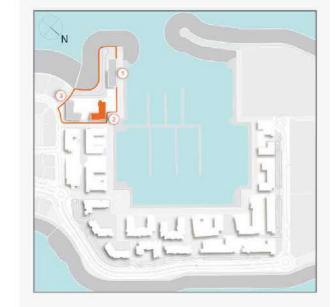
UNIT NO.	570	JITE REA	277923	CONY REA	TOTAL AREA	
	SQM	SQFT	SQM	SQFT	SQM	SQFT
102	143.78	1547.64	14.02	150.91	157.80	1698.55

Disclaimer: Plans, details and unit orientation included are indicative only and are subject to change by the developer/seller at its sole discretion without notice and/or liability. All images, including features, finishes, furnishings, view and scale are illustrative only. Final areas, orientation, dimensions, layout and materials may differ from those stated.

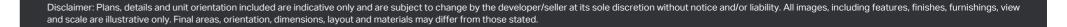
PORT DE LA MER Le Ciel

2 BEDROOM APARTMENT TYPE 3
BUILDING 2 - LEVEL 1



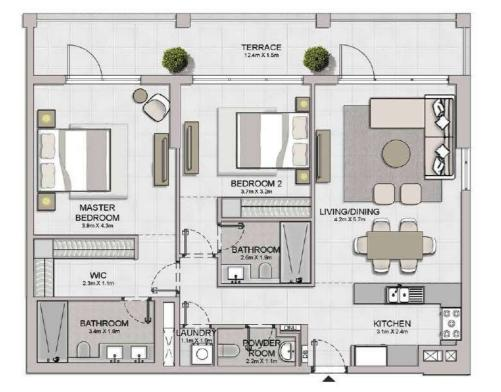






2 BEDROOM APARTMENT TYPE 4

BUILDING 2 - LEVEL 1



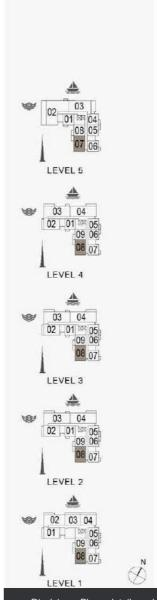
and scale are illustrative only. Final areas, orientation, dimensions, layout and materials may differ from those stated.



UNIT NO.	370	JITE REA	2,779,000	CONY REA	TOTAL AREA	
	SQM	SQFT	SQM	SQFT	SQM	SQFT
104	103.95	1118.91	21.65	233.04	125.60	1351.95

Disclaimer: Plans, details and unit orientation included are indicative only and are subject to change by the developer/seller at its sole discretion without notice and/or liability. All images, including features, finishes, furnishings, view

PORT DE LA MER Le Ciel







APARTMENT TYPE 5

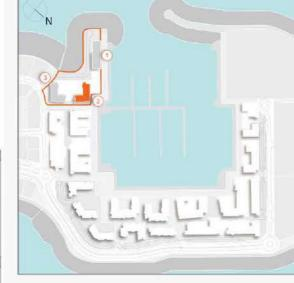
- LEVEL 1, 2, 3, 4, 5

2 BEDROOM

BUILDING 2

UNIT NO.					5.50 GH			TAL REA
			SQM	SQFT	SQM	SQFT	SQM	SQFT
108	208	308	104.40	104.40 1123.75	6.99	75.24	111.39	1198.99
	408		104.40		6.99	15.24		
	507		104.83	1128.38	6.99	75.24	111.82	1203.62

2 BEDROOM APARTMENT TYPE 6
BUILDING 2 - LEVEL 5



MASTER BEDROOM	LIVING 429.25.3n BEDROOM 2 ABOLA ABO	DINING din Kit in	
VMC 2.5m X 1.5m		MAID'S ROOM 1 family 2.2 in	TERRACE 350 X S.m
BATHROOM 40 Add A	ATHROOM 27:05 5.50 10:00 x 1 50 10:00 x 1	STOREN STORES OF	TERRACE 24m × 20m

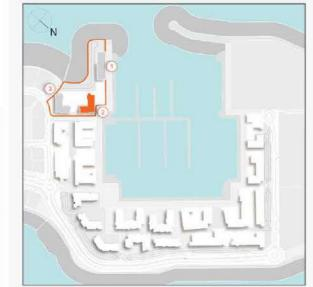
UNIT NO.	570	JITE REA	2.779233	CONY REA	TOTAL AREA	
	SQM	SQFT	SQM	SQFT	SQM	SQFT
503	147.69	1589.72	35.70	384.27	183.39	1973.99

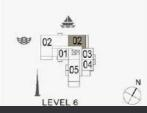
Disclaimer: Plans, details and unit orientation included are indicative only and are subject to change by the developer/seller at its sole discretion without notice and/or liability. All images, including features, finishes, furnishings, view and scale are illustrative only. Final areas, orientation, dimensions, layout and materials may differ from those stated.

PORT DE LA MER Le Ciel

2 BEDROOM APARTMENT TYPE 7
BUILDING 2 - LEVEL 6







UNIT NO.	370	JITE REA	20000000	CONY REA	TOTAL AREA	
	SQM	SQFT	SQM	SQFT	SQM	SQFT
602	114.35	1230.85	17.64	189.88	131.99	1420.73

2 BEDROOM APARTMENT TYPE 8
BUILDING 2 - LEVEL 6





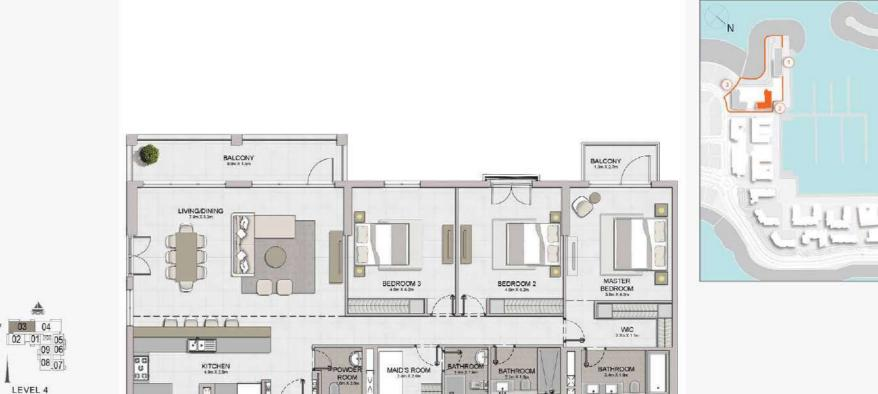
UNIT NO.	SUITE AREA		BALCONY AREA		TOTAL AREA	
	SQM	SQFT	SQM	SQFT	SQM	SQFT
605	140.67	1514,15	47.06	506.55	187.73	2020.71

Disclaimer: Plans, details and unit orientation included are indicative only and are subject to change by the developer/seller at its sole discretion without notice and/or liability. All images, including features, finishes, furnishings, view and scale are illustrative only. Final areas, orientation, dimensions, layout and materials may differ from those stated.

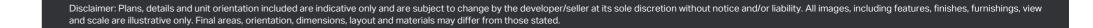
PORT DE LA MER Le Ciel

LEVEL 3

3 BEDROOM APARTMENT TYPE 1
BUILDING 2 - LEVEL 2, 3, 4



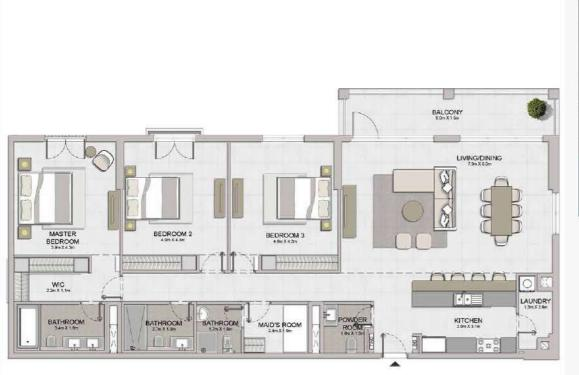
UNIT NO.		SUITE AREA		BALCONY AREA		TOTAL AREA		
			SQM	SQFT	SQM	SQFT	SQM	SQFT
203	303	403	178.42	1920.50	18.29	196.87	196.71	2117.37



LEVEL 4

LEVEL 3

3 BEDROOM APARTMENT TYPE 2
BUILDING 2 - LEVEL 2, 3, 4





UNIT NO.		SUITE AREA		BALCONY AREA		TOTAL AREA		
			SQM	SQFT	SQM	SQFT	SQM	SQFT
204	304	404	173.86	1871.41	13.97	150.37	187.83	2021.79

Disclaimer: Plans, details and unit orientation included are indicative only and are subject to change by the developer/seller at its sole discretion without notice and/or liability. All images, including features, finishes, furnishings, view and scale are illustrative only. Final areas, orientation, dimensions, layout and materials may differ from those stated.

PORT DE LA MER Le Ciel

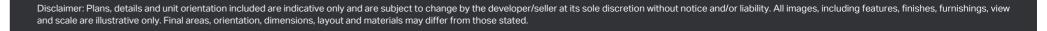


FAMILY DINING





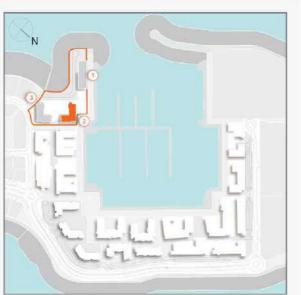




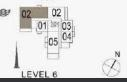
5 BEDROOM APARTMENT TYPE 1

BUILDING 2 - LEVEL 6





UNIT NO.	SUITE AREA		BALCONY AREA		TOTAL AREA	
	SQM	SQFT	SQM	SQFT	SQM	SQFT
502	493.68	5313.93	181.55	1954.19	675.23	7268.1

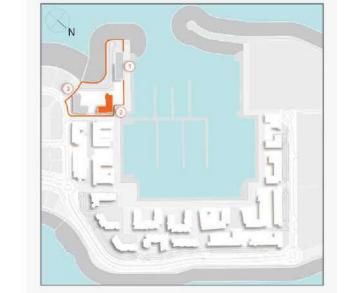


Disclaimer: Plans, details and unit orientation included are indicative only and are subject to change by the developer/seller at its sole discretion without notice and/or liability. All images, including features, finishes, furnishings, view and scale are illustrative only. Final areas, orientation, dimensions, layout and materials may differ from those stated.


PORT DE LA MER Le Ciel

5 BEDROOM APARTMENT TYPE 1 BUILDING 2 - LEVEL 7





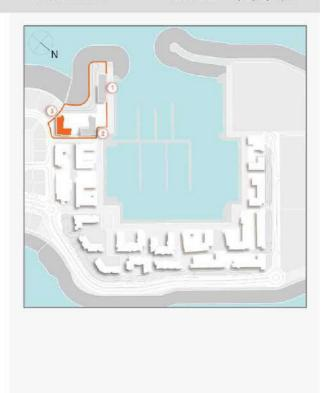






1 BEDROOM **BUILDING 3**

APARTMENT TYPE 1 - LEVEL 1, 2, 3, 4, 5

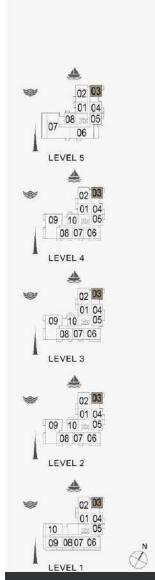


UNIT NO.		SUITE AREA		BALCONY AREA		TOTAL AREA		
			SQM	SQFT	SQM	SQFT	SQM	SQFT
101	201	301	68.61	738.51	6.99	75.24	75.60	049.70
401	501		00.01	730.51	0.99	75.24	15.60	813.75

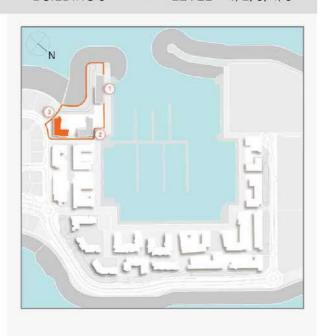
and scale are illustrative only. Final areas, orientation, dimensions, layout and materials may differ from those stated.

1 BEDROOM
BUILDING 3

APARTMENT TYPE 2
- LEVEL 1, 2, 3, 4, 5



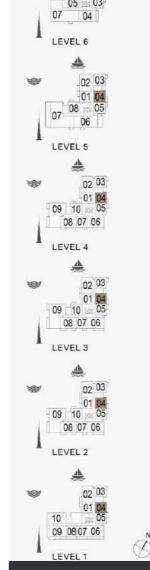




UNIT NO.			JITE REA		CONY		REA
		SQM	SQFT	SQM	SQFT	SQM	SQFT
103		68.58	738.19	4.27	45,96	72.85	784.15
	203	68.65	738.94	4.27	45.96	72.92	784.90
303	403	68.64	738.83	4.27	45.96	72.91	784.80
	503	68.63	738.73	4.27	45.96	72.9	784,69

Disclaimer: Plans, details and unit orientation included are indicative only and are subject to change by the developer/seller at its sole discretion without notice and/or liability. All images, including features, finishes, furnishings, view and scale are illustrative only. Final areas, orientation, dimensions, layout and materials may differ from those stated.

PORT DE LA MER Le Ciel



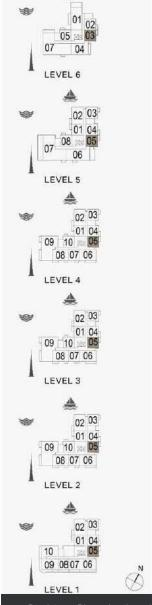




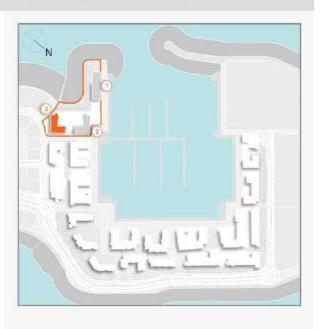


UNIT NO		1000	JITE REA	BALCONY AREA		AREA		
			SQM	SQFT	SQM	SQFT	SQM	SQFT
	104 68.79		68.79	68.79 740.45		58.23	74.20	798.68
204	304	404	68,85	741.10	5.41	58.23	74.26	700.00
504	602	2511	00.85	741.10	5,41	30.23	14.20	799.33

1 BEDROOM APARTMENT TYPE 4
BUILDING 3 - LEVEL 1, 2, 3, 4, 5, 6








UNIT NO.		1000	JITE REA	0.0000000	CONY	10.0	TAL REA
		SQM	SQFT	SQM	SQFT	SQM	SQFT
105	205	68.82	740.77	5.42	58.34	74.24	799.11
305	405	68.82	740.77	5.41	58.23	74.23	799.01
505	603	68.85	741.10	5.41	58.23	74.26	799.33

Disclaimer: Plans, details and unit orientation included are indicative only and are subject to change by the developer/seller at its sole discretion without notice and/or liability. All images, including features, finishes, furnishings, view and scale are illustrative only. Final areas, orientation, dimensions, layout and materials may differ from those stated.

PORT DE LA MER Le Ciel

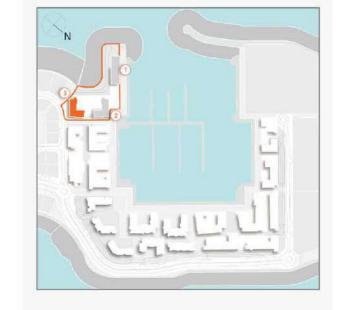




LEVEL 4

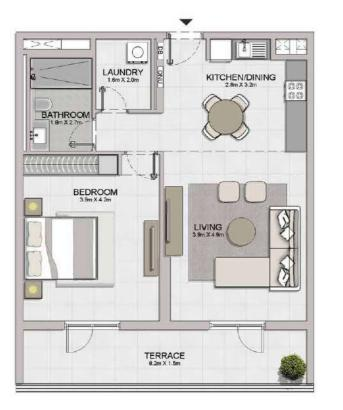
LEVEL 3

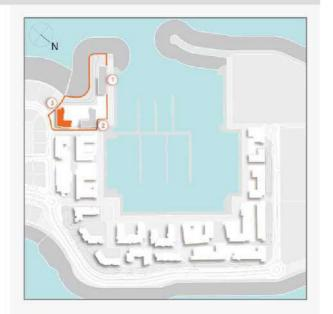




UNIT NO.		1000	JITE REA	BALCONY AREA		TOTAL AREA	
		SQM	SQFT	SQM	SQFT	SQM	SQFT
207	307	68.88	741.42	4.27	45.96	73.15	787.38
	407	68,90	741.63	4.27	45,96	73.17	787.60

1 BEDROOM APARTMENT TYPE 5A
BUILDING 3 - LEVEL 1

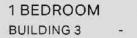





ı	JNIT NO.	11773	JITE REA	100000	CONY	200	REA
		SQM	SQFT	SQM	SQFT	SQM	SQFT
107	108	68.88	741.42	14.49	155.97	83.37	897.39

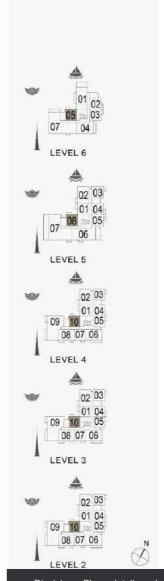
Disclaimer: Plans, details and unit orientation included are indicative only and are subject to change by the developer/seller at its sole discretion without notice and/or liability. All images, including features, finishes, furnishings, view and scale are illustrative only. Final areas, orientation, dimensions, layout and materials may differ from those stated.

PORT DE LA MER Le Ciel

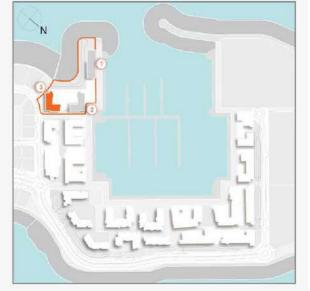


APARTMENT TYPE 6
- LEVEL 2, 3, 4, 5, 6







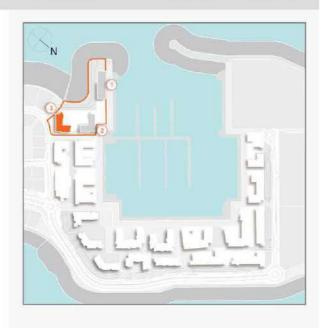


UNIT NO.		15.750	JITE REA	BALCONY AREA		TOTAL AREA		
			SQM	SQFT	SQM	SQFT	SQM	SQFT
210	310	410	68.82	740.77	4.27	45 96	72.00	706 72
508	605		00.02	140.77	4.21	45,96	73.09	786.73

2 BEDROOM **BUILDING 3** - LEVEL 1, 2, 3, 4, 5

APARTMENT TYPE 1





i	UNIT NO.		1000	UITE REA	BALCONY AREA		AREA	
			SQM	SQFT	SQM	SQFT	SQM	SQFT
102	202		104.19	1121.49	6.98	75.13	111.17	1196.62
302	402	502	104.20	1121.60	6.99	75.24	111.19	1196.8

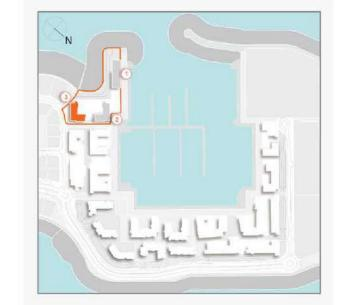
Disclaimer: Plans, details and unit orientation included are indicative only and are subject to change by the developer/seller at its sole discretion without notice and/or liability. All images, including features, finishes, furnishings, view and scale are illustrative only. Final areas, orientation, dimensions, layout and materials may differ from those stated.

MC 1.1m X 2.2m

PORT DE LA MER Le Ciel











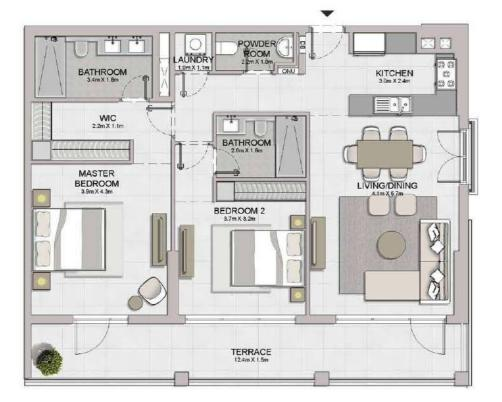
Disclaimer: Plans, details and unit orientation included are indicative only and are subject to change by the developer/seller at its sole discretion without notice and/or liability. All images, including features, finishes, furnishings, view and scale are illustrative only. Final areas, orientation, dimensions, layout and materials may differ from those stated.

BALCONY 8.0m.X 1.5m

KITCHEN 2.9X.2.4m

2 BEDROOM APARTMENT TYPE 2A
BUILDING 3 - LEVEL 1





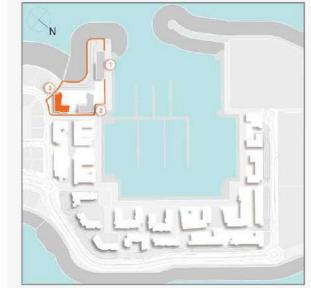
UNIT NO.	SUITE AREA		BALCONY AREA		TOTAL AREA	
	SQM	SQFT	SQM	SQFT	SQM	SQFT
106	104.23	1121.92	21.65	233.04	125.88	1354.96

Disclaimer: Plans, details and unit orientation included are indicative only and are subject to change by the developer/seller at its sole discretion without notice and/or liability. All images, including features, finishes, furnishings, view and scale are illustrative only. Final areas, orientation, dimensions, layout and materials may differ from those stated.

PORT DE LA MER Le Ciel

2 BEDROOM APARTMENT TYPE 3
BUILDING 3 - LEVEL 1




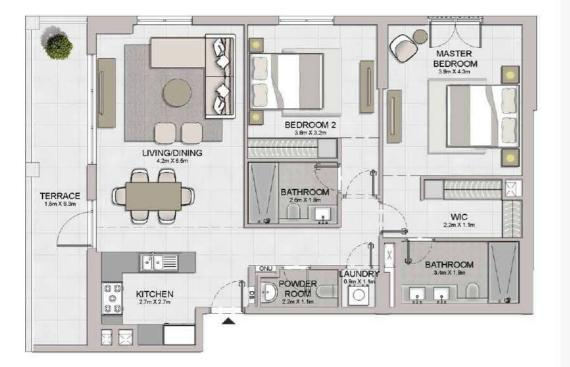


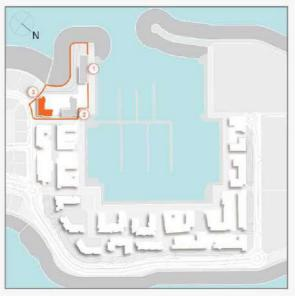


UNIT NO.	1000	JITE REA	1000	CONY REA	TOTAL AREA		
	SQM	SQFT	SQM	SQFT	SQM	SQFT	
109	106.64	1147.86	42.98	462.63	149.62	1610.50	

2 BEDROOM APARTMENT TYPE 4







UNIT NO.	100	JITE REA	1000	CONY	TOTAL AREA	
	SQM	SQFT	SQM	SQFT	SQM	SQFT
110	107.20	1153.89	16.26	175.02	123.46	1328.91

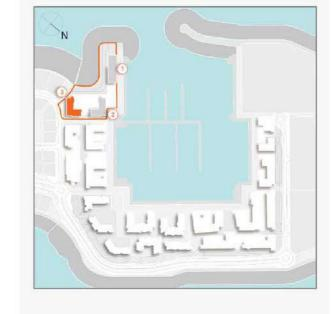
PORT DE LA MER Le Ciel

2 BEDROOM APARTMENT TYPE 5

BUILDING 3

- LEVEL 2, 3, 4

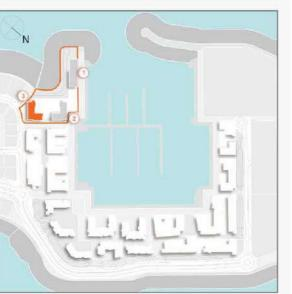




UNIT NO.		SUITE		BALCONY AREA		TOTAL AREA		
			SQM	SQFT	SQM	SQFT	SQM	SQFT
208	308	408	104.13	1120.85	11.60	124.86	115.73	1245.7

2 BEDROOM APARTMENT TYPE 6 BUILDING 3 - LEVEL 5





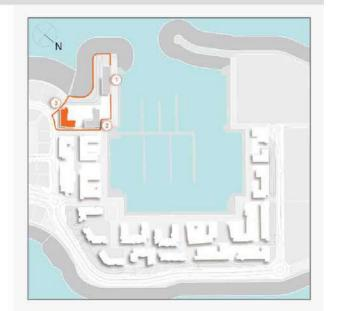
UNIT NO.	SUITE		BALCONY AREA		TOTAL AREA	
	SQM	SQFT	SQM	SQFT	SQM	SQFT
506	147.68	1589.61	40.40	434.86	188.08	2024.48

Disclaimer: Plans, details and unit orientation included are indicative only and are subject to change by the developer/seller at its sole discretion without notice and/or liability. All images, including features, finishes, furnishings, view and scale are illustrative only. Final areas, orientation, dimensions, layout and materials may differ from those stated.

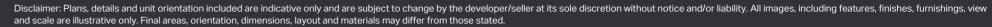
PORT DE LA MER Le Ciel

2 BEDROOM APARTMENT TYPE 7 BUILDING 3 - LEVEL 6

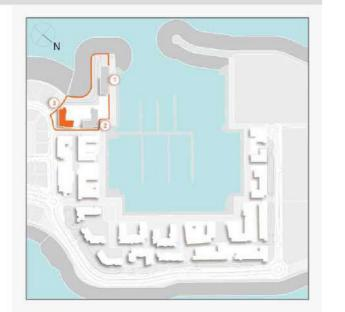








2 BEDROOM APARTMENT TYPE 8 BUILDING 3 - LEVEL 6



	•	LAUNDRY 2.4m X 1.0m
BATHROOM 3.4m X 1.8m (f)	POWDER OF TRECOM OF THE OWN OF THE OWN OF THE OWN	KITCHEN GG
MASTER BEDROOM 4.0m x 4.3m	BATHROOM 2 Son X 1.8m	LIVING/DINING 46m x 6 3m TERRACE 15m x 8.2m
	BEDROOM 2 3.7m X 3.2m	


UNIT NO.	SUITE		BALCONY AREA		TOTAL AREA	
	SQM	SQFT	SQM	SQFT	SQM	SQFT
604	112.80	1214.17	14.32	154.14	127.12	1368.31

Disclaimer: Plans, details and unit orientation included are indicative only and are subject to change by the developer/seller at its sole discretion without notice and/or liability. All images, including features, finishes, furnishings, view and scale are illustrative only. Final areas, orientation, dimensions, layout and materials may differ from those stated.

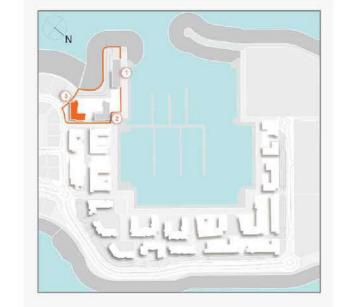
PORT DE LA MER Le Ciel

LEVEL 4

LEVEL 3

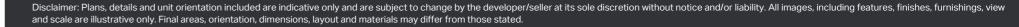




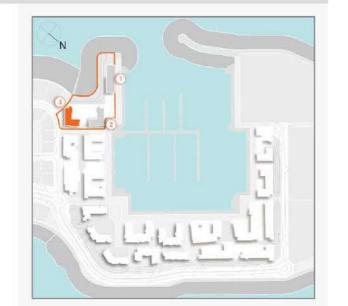


APARTMENT TYPE 1





5 BEDROOM APARTMENT TYPE 1
BUILDING 3 - LEVEL 5





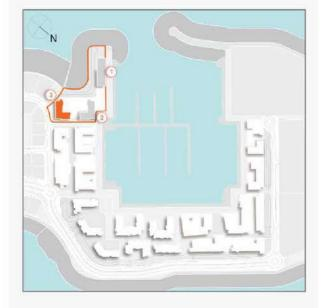
UNIT NO.	SUITE AREA		BALCONY AREA		TOTAL AREA	
	SQM	SQFT	SQM	SQFT	SQM	SQFT
507	492.10	5296.92	181.27	1951.17	673.37	7248.09

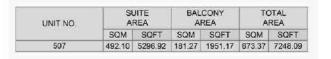
Disclaimer: Plans, details and unit orientation included are indicative only and are subject to change by the developer/seller at its sole discretion without notice and/or liability. All images, including features, finishes, furnishings, view and scale are illustrative only. Final areas, orientation, dimensions, layout and materials may differ from those stated.

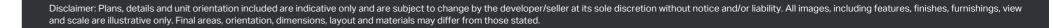
PORT DE LA MER Le Ciel

5 BEDROOM APARTMENT TYPE 1
BUILDING 3 - LEVEL 6









5 BEDROOM

APARTMENT TYPE 1

BUILDING 3 - LEVEL 7





UNIT NO.	1000	UITE REA	BALCONY		TOTAL AREA	
	SQM	SQFT	SQM	SQFT	SQM	SQFT
507	492 10	5296.92	181.27	1951.17	673.37	7248.09





