





## Just Between Us







Introducing Nad Al Sheba Gardens, a neighbourhood coveted by a nostalgic design philosophy, creating a unique place within the effervescent city of Dubai. With narrow lanes and open lawns within a gated private community, Nad Al Sheba Gardens welcomes distinguished families who seek beautifully designed homes, crafted from the finest materials to live alongside likeminded people who appreciate privacy, style and a unique way of life.












































Masterplan





Floor plans

Three & Two Level - Townhouse



3BR-TYPE-3E-G1-TH+ (3 BEDROOMS + FAMILY)

END UNIT BUA: 350.67 SQM (3775 SQFT) MID UNIT BUA: 342.93 SQM (3691 SQFT)





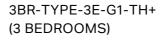
ground floor



first floor



second floor



END UNIT BUA : 248.63 SQM (2676 SQFT) MID UNIT BUA: 243.22 SQM (2618 SQFT)



ground floor



first floor

|III|MERAAS







Floor plans

Three & Two Level Semi-Detached Townhouse

3BR-TYPE-3E-G1-TH+ (3 BEDROOMS + FAMILY)

BUA: 415.61 SQM (4474 SQFT)



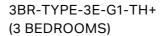
ground floor



first floor



second floor



NAD AL SHEBA

BUA: 287.24 SQM (3092 SQFT)



ground floor



first floor











## NAD AL SHEBA GARDENS |III|MERAAS